

developed by Knowledge Schools Trust

Getting all children to read well, quickly.





What are we going to cover?

- What is Phonics?
- What is Essential Letters and Sounds?
- How we teach phonics
- Getting children ready to read
- Supporting your child with reading at home
- Pronouncing pure sounds
- Using the letter formations and spelling sequence to support writing at home








What is Phonics?

A method of teaching beginners to read and pronounce words by learning to associate letters or letter groups with the sounds they represent.

There are 44 main sounds in the English Language. Each sound is represented by a grapheme (the written representation of a sound).





What is Phonics?



<u>Phoneme</u>: the smallest single identifiable sound in a word. For example, in the word 'cat' there are three phonemes c/a/t.

Grapheme: the written representation of a sound.

Digraph: two letters making one sound. For example, /sh/ in the word '**sh**op'.

Trigraph: three letters making one sound. For example, /igh/ in the word 'night'.

<u>Split digraph</u>: two vowel letters split but are split by one or more consonants. For example, /a-e/ in the word 'cake'.



What is ELS?

Essential Letters and Sounds (ELS) is our chosen phonics programme. It teaches children to read by identify the phonemes (smallest unit of sound) and graphemes (written version of the sound) within words and using these to read words. Children experience the joy of books and language whilst rapidly acquiring the skills they need to become fluent independent readers and writers.

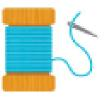




How do we teach phonics?

- We use a simple, consistent approach to teaching phonics.
- Your child will experience the same classroom routines within each lesson which reduces cognitive load and maximises the chances of success.
- All children are supported within the lesson to use their new phonic knowledge independently.
- In every single ELS lesson, your child will make the direct application to reading.







How do we teach phonics?

- Daily Phonics sessions- these start from the beginning of Reception
- Phonics throughout the day to review new sounds & graphemes taught
- Lots of opportunities for oral blending- c/oa/t
- Main focus is on word recognition. However, new vocabulary is also given and explained in every lesson.
- Opportunities for writing- new grapheme, words and sentences.







ELS Progression

Phase 1*	Phase 2	Phase 3**
Nursery/Pre-School Seven aspects: • Environmental sounds • Instrumental sounds • Body percussion • Rhythm and rhyme • Alliteration • Voice sounds • Oral blending	 Reception/Primary 1 Autumn 1 Oral blending Sounding out and blending with 23 new grapheme-phoneme correspondences (GPCs) 12 new harder to read and spell (HRS) words 	 Reception/Primary 1 Autumn 2, Spring 1 and Spring 2 Oral blending Sounding out and blending with 29 new GPCs 32 new HRS words Revision of Phase 2
		2.1





C Oxford University Press 2021

Phase 4**	Phase 5 including alternatives and lesser-known GPCs	Beyond Phase 5
Reception/Primary 1 Summer 1 • Oral blending • No new GPCs • No new HRS words • Word structures – cvcc, ccvc, ccvcc, cccvc, cccvcc • Suffixes • Revision of Phase 2 and Phase 3	 Reception/Primary 1 Summer 2 Introduction to Phase 5 for reading 20 new GPCs 16 new HRS words Year 1/Primary 2 Autumn 1 and 2 Revision of previously taught Phase 5 GPCs 2 new GPCs 9 new HRS words Year 1/Primary 2 Spring 1 and 2 Alternative spellings for previously taught sounds 49 new GPCs 4 new HRS words Oral blending Revision of Phase 2, Phase 3 and Phase 4 	 Year 1/Primary 2 Summer, Year 2/Primary 3 and Key Stage 2 With ELS, phonics teaching does not stop at the end of Year 1, but continues as children move through the school, with links being made between their GPC knowledge and spelling Revision of all previously taught GPCs for reading and spelling Wider reading, spelling and writing curriculum



Supporting your child with reading at home

- Only 1 in 3 children are read a bedtime story night
- Reading a bedtime story every night to your child improves their outcomes
- If your child views themselves as a 'good reader' when they leave Primary School they are more likely to earn a higher salary in their 40s.







Supporting your child with reading at home

- Children are only reading from books that are entirely decodable
- We only use pure sounds when decoding words (no 'uh' after the sound)
- We want them to practise reading their book 4 times across the week working on these skills:
 - decode
 - fluency
 - expression







Supporting your child with reading at home

We want children to create a strong orthographic map. This means that they learn sounds spelt by the letters or groups of letters in each word.

To read fluently, or well, we need a strong orthographic map.

To consistently recognise that the <ea> in bread spells /e/ we need to read it at least 4 times. This means we need to read the word many times to build fluency for reading.





Pronouncing pure sounds

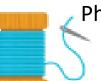


We must use pure sounds when we are pronouncing the sounds and supporting children in reading words.

If we mispronounce these sounds we will make reading harder for our children.

There are videos for this on our school website where you can hear the correct pronunciation of the sounds.

Phase 2 sounds: https://vimeo.com/641445921/9382cf6db0



Phase 3 sounds: <u>https://vimeo.com/642342878/59d233684c</u>





Supporting your child with writing at home

 Image: Constraint of the spelling sequence with your children at home

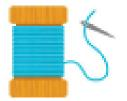
to support them with their writing.

- Say the word QC
- Stretch the word
- Segment the word
- Blend the word
- Count the sounds within the word

Say the whole word

We also practise saying our sentences before we write them to make sure we write the sentence we have planned and to ensure it makes sense!







Questions

Please contact your child's teacher if you have any questions or need any further information.

